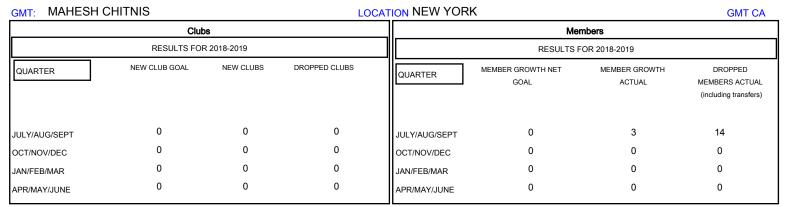
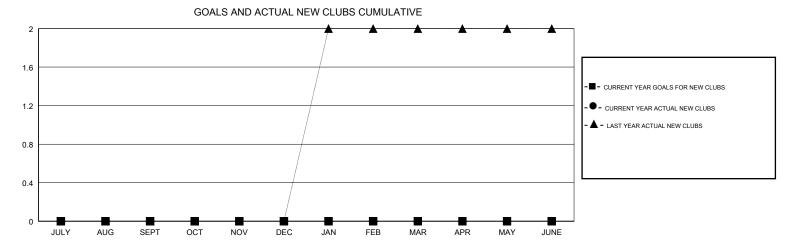


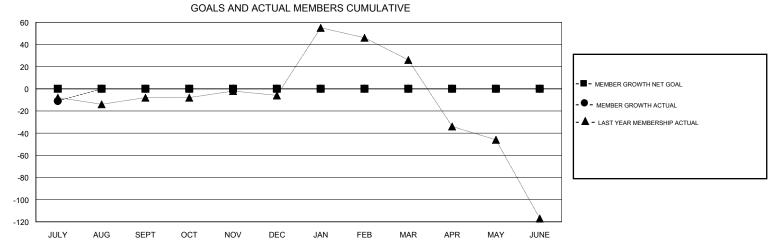
MONTHLY MEMBERSHIP PROGRESS REPORT

District 20 R1

Results as of: 07/31/2018







| DROPPED CLUBS: 0 | | 2 CLUBS OF 37 ADDED 1 OR MORE NEW MEMBERS | GENDER DISTRIBUTION MALE 596 (62.94%) FEMALE 351 (37.06%) | |
|------------------|----|--|---|-----|
| DROPPED MEMBERS | | | Women Percentage Fiscal Year Goal: 0% | |
| DECEASED | 1 | CLICK HERE FOR CUMULATIVE MEMBERSHIP DATA | TOTAL FAMILY UNIT MEMBERS | 171 |
| CLUB CANCELLED | 0 | | | 88 |
| OTHER | 13 | | FAMILY MEMBERS PAYING HALF DUES | |
| TOTAL | 14 | | | |